# **District of Columbia**

Fire and Emergency Medical Services Department



# FY 2016 EMS CQI Patient Case Review Measures

PAGE	MEASURE	MEASURE DESCRIPTION
2	STEMI	EMS CQI Review Tables (Monthly)
2	STEMI	EMS CQI Review Tables (Quarterly)
3	Stroke/CVA	EMS CQI Review Tables (Monthly)
3	Stroke/CVA	EMS CQI Review Tables (Quarterly)
4	Trauma	EMS CQI Review Tables (Monthly)
4	Trauma	EMS CQI Review Tables (Quarterly)
5	STEMI	Required Elements Chart
6	STEMI	Completed Required Elements Chart
7	Stroke/CVA	Required Elements Chart
8	Stroke/CVA	Completed Required Elements Chart
9	Trauma	Required Elements Chart
10	Trauma	Completed Required Elements Chart

Produced On:

11/20/2016

## **District of Columbia Fire and EMS Department**

FY 2016 EMS CQI Case Review (STEMI Patients)

STEMI (FY 2016)	ОСТ	NOV	DEC	JAN	FEB	MAR	APR	MAY	JUN	JUL	AUG	SEP	FYE
Measure	2015	2015	2015	2016	2016	2016	2016	2016	2016	2016	2016	2016	2016
Number of Identified STEMI Cases Reviewed	11	6	3	10	8	8	7	9	11	4	4	4	85
Aspirin Appropriately Administered	11	6	3	10	8	6	7	9	11	4	4	3	82
12 Lead EKG Completed	11	6	3	10	8	6	7	9	10	3	2	4	79
Patient Transport to STEMI Center	10	6	3	10	8	6	7	9	11	4	4	4	82
% Aspirin Appropriately Administered	<b>100%</b>	<b>100%</b>	<b>100%</b>	<b>100%</b>	<b>100%</b>	<b>75%</b>	<b>100%</b>	<b>100%</b>	<b>100%</b>	<b>100%</b>	<b>100%</b>	75%	<b>96%</b>
% 12 Lead EKG Completed	<b>100%</b>	<b>100%</b>	<b>100%</b>	<b>100%</b>	<b>100%</b>	75%	<b>100%</b>	<b>100%</b>	<b>91%</b>	75%	<b>50%</b>	<b>100%</b>	<b>93%</b>
% Patient Transport to STEMI Center	91%	<b>100%</b>	<b>100%</b>	<b>100%</b>	<b>100%</b>	75%	1 <b>00%</b>	<b>100%</b>	<b>100%</b>	<b>100%</b>	<b>100%</b>	<b>100%</b>	96%
Number of Required Elements	33	18	9	30	24	24	21	27	33	12	12	12	255
Number of Completed Required Elements	32	18	9	30	24	18	21	27	32	11	10	11	243
% Completed Required Elements	97%	100%	100%	100%	100%	75%	100%	100%	97%	92%	83%	92%	95%

STEMI (FY 2016) Measure	Q1 FY 2016	Q2 FY 2016	Q3 FY 2016	Q4 FY 2016	FYE 2016
Number of Identified STEMI Cases Reviewed	20	26	27	12	85
Aspirin Appropriately Administered	20	24	27	11	82
12 Lead EKG Completed	20	24	26	9	79
Patient Transport to STEMI Center	19	24	27	12	82
% Aspirin Appropriately Administered	100%	<b>92%</b>	<b>100%</b>	92%	96%
% 12 Lead EKG Completed	100%	<b>92%</b>	96%	75%	93%
% Patient Transport to STEMI Center	95%	<b>92%</b>	<b>100%</b>	100%	<b>96%</b>
Number of Required Elements	60	78	81	36	255
Number of Completed Required Elements	59	72	80	32	243
% Completed Required Elements	98%	92%	99%	89%	95%

## **District of Columbia Fire and EMS Department**

FY 2016 EMS CQI Case Review (Stroke Patients)

Stroke (FY 2016)	ОСТ	NOV	DEC	JAN	FEB	MAR	APR	MAY	JUN	JUL	AUG	SEP	FYE
Measure	2015	2015	2015	2016	2016	2016	2016	2016	2016	2016	2016	2016	2016
Number of Identified Stroke Cases Reviewed	70	57	62	68	63	77	67	75	54	58	70	77	798
Stroke Screening Exam Completed	70	57	62	67	62	77	67	75	53	58	64	77	789
BGL Obtained and Recorded	70	57	62	68	63	76	67	74	53	56	68	77	791
Patient Transport to Stroke Center	70	57	62	68	63	77	67	75	54	58	66	77	794
% Stroke Screening Completed	<b>100%</b>	<b>100%</b>	<b>100%</b>	<b>99%</b>	<b>98%</b>	<b>100%</b>	<b>100%</b>	<b>100%</b>	<b>98%</b>	<b>100%</b>	<b>91%</b>	100%	<b>99%</b>
% BGL Obtained and Recorded	<b>100%</b>	<b>100%</b>	<b>100%</b>	<b>100%</b>	<b>100%</b>	<b>99%</b>	<b>100%</b>	<b>99%</b>	<b>98%</b>	97%	97%	1 <b>00%</b>	<b>99%</b>
% Patient Transport to Stroke Center	100%	<b>100%</b>	<b>100%</b>	<b>100%</b>	1 <b>00%</b>	<b>100%</b>	1 <b>00%</b>	100%	<b>100%</b>	1 <b>00%</b>	94%	1 <b>00%</b>	99%
Number of Required Elements	210	171	186	204	189	231	201	225	162	174	210	231	2,394
Number of Completed Required Elements	210	171	186	203	188	230	201	224	160	172	198	231	2,374
% Completed Required Elements	100%	100%	100%	100%	99%	100%	100%	100%	99%	99%	94%	100%	99%

Stroke (FY 2016)	Q1	Q2	Q3	Q4	FYE
Measure	FY 2016	FY 2016	FY 2016	FY 2016	2016
Number of Identified Stroke Cases Reviewed	189	208	196	205	798
Stroke Screening Exam Completed	189	206	195	199	789
BGL Obtained and Recorded	189	207	194	201	791
Patient Transport to Stroke Center	189	208	196	201	794
% Stroke Screening Completed	<b>100%</b>	<b>99%</b>	<b>99%</b>	<b>97%</b>	<b>99%</b>
% BGL Obtained and Recorded	<b>100%</b>	<b>100%</b>	99%	<b>98%</b>	<b>99%</b>
% Patient Transport to Stroke Center	<b>100%</b>	<b>100%</b>	<b>100%</b>	<b>98%</b>	99%
Number of Required Elements	567	624	588	615	2,394
Number of Completed Required Elements	567	621	585	601	2,374
% Completed Required Elements	100%	100%	99%	98%	99%

## District of Columbia Fire and EMS Department

FY 2016 EMS CQI Case Review (Trauma Patients)

Trauma (FY 2016)	ОСТ	NOV	DEC	JAN	FEB	MAR	APR	MAY	JUN	JUL	AUG	SEP	FYE
Measure	2015	2015	2015	2016	2016	2016	2016	2016	2016	2016	2016	2016	2016
Number of Identified Trauma Cases Reviewed				24	27	60	51	42	48	39	47	54	392
Primary Trauma Assessment Exam Completed				22	22	60	51	42	48	39	47	53	384
Patient Transport to Trauma Center				22	17	38	40	32	39	32	32	41	293
% Trauma Assessment Completed				<b>92%</b>	<b>81%</b>	1 <b>00%</b>	<b>100%</b>	<b>100%</b>	<b>100%</b>	<b>100%</b>	<b>100%</b>	<b>98%</b>	<b>98%</b>
% Patient Transport to Trauma Center				<b>92%</b>	<b>63%</b>	<b>63%</b>	78%	76%	81%	<b>82%</b>	<b>68%</b>	<b>76%</b>	75%
Number of Required Elements				48	54	120	102	84	96	78	94	108	784
Number of Completed Required Elements				44	39	98	91	74	87	71	79	94	677
% Completed Required Elements				92%	72%	82%	89%	88%	91%	91%	84%	87%	86%

Trauma (FY 2016)	Q1	Q2	Q3	Q4	FYE
Measure	FY 2016	FY 2016	FY 2016	FY 2016	2016
Number of Identified Trauma Cases Reviewed		111	141	140	392
Primary Trauma Assessment Exam Completed		104	141	139	384
Patient Transport to Trauma Center		77	111	105	293
% Trauma Assessment Completed		94%	<b>100%</b>	<b>99%</b>	<mark>98%</mark>
% Patient Transport to Trauma Center		<b>69%</b>	<b>79%</b>	75%	75%
Number of Required Elements		222	282	280	784
Number of Completed Required Elements		181	252	244	677
% Completed Required Elements		82%	89%	87%	86%

#### Patient Transport to STEMI Center Aspirin Appropriately Administered 12 Lead EKG Completed 20 18 16 11 11 10 9 8 8 7 6 4 4 4 4 3 2 0 ОСТ NOV DEC JAN FEB MAR APR MAY JUN JUL AUG SEP 2015 2015 2015 2016 2016 2016 2016 2016 2016 2016 2016 2016 Month and Year

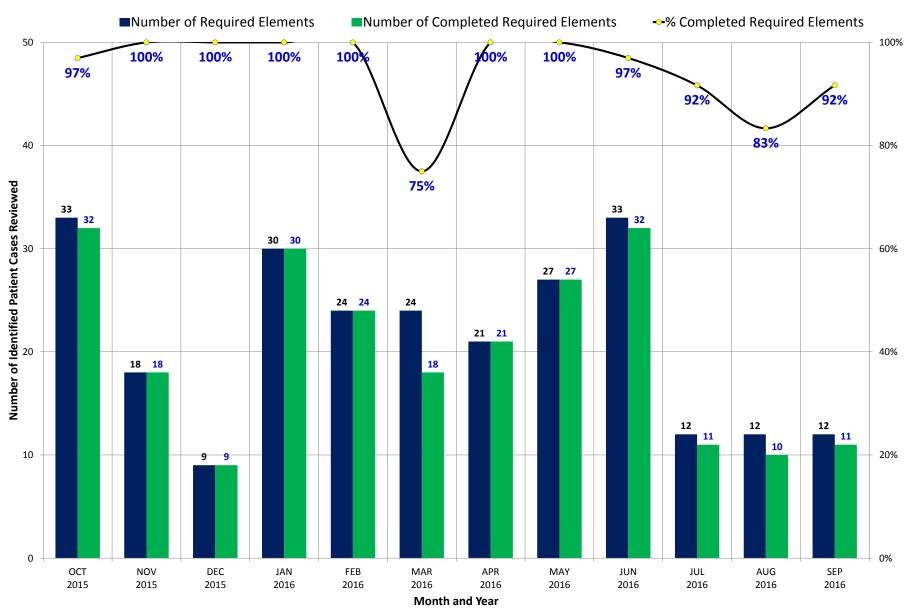
#### **District of Columbia Fire and Emergency Medical Services Department**

EMS CQI Case Review: STEMI Patients (FY 2016)

District of Columbia Fire and EMS Department

Office of the Medical Director

Page 5 of 10 Produced On: 11/20/2016

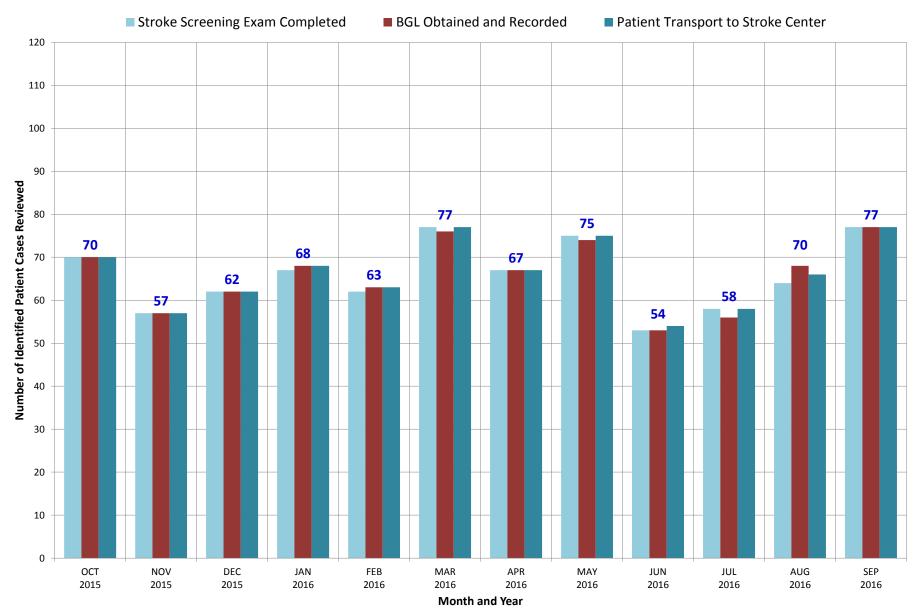


EMS CQI Case Review: STEMI Patients (FY 2016)

District of Columbia Fire and EMS Department

Office of the Medical Director

Page 6 of 10 Produced On: 11/20/2016

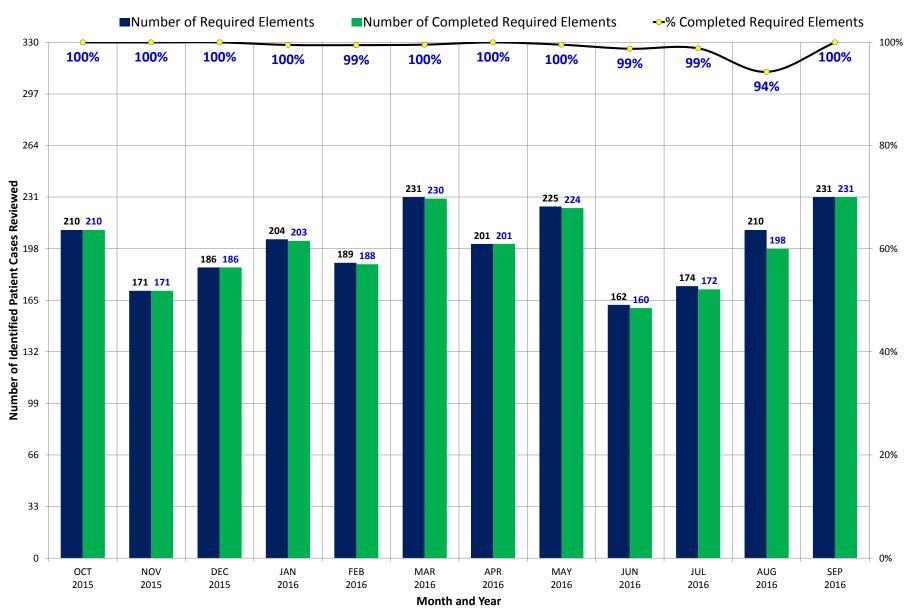


EMS CQI Case Review: Stroke Patients (FY 2016)

District of Columbia Fire and EMS Department

Office of the Medical Director

Page 7 of 10 Produced On: 11/20/2016



EMS CQI Case Review: Stroke Patients (FY 2016)

District of Columbia Fire and EMS Department

Office of the Medical Director

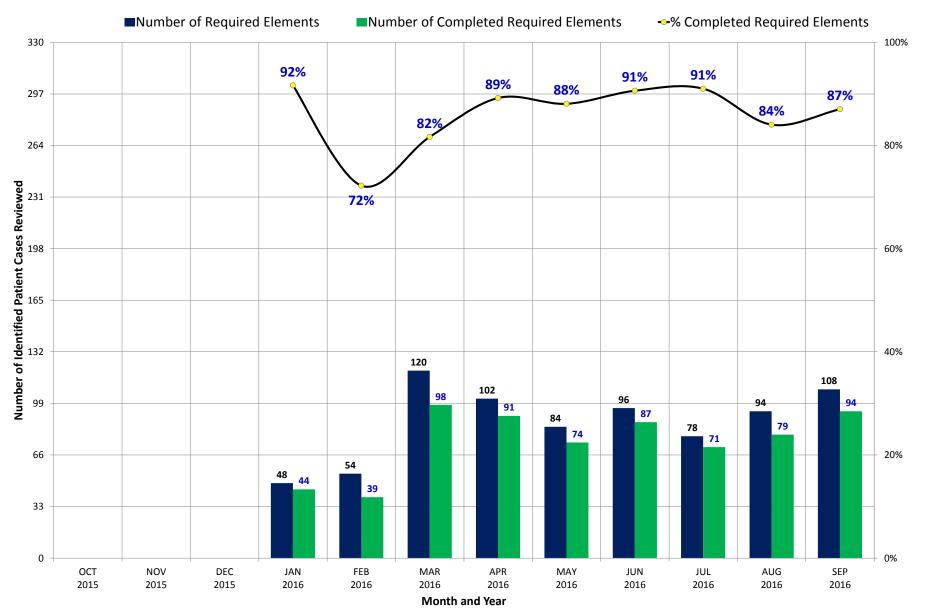
Page 8 of 10 Produced On: 11/20/2016

#### Primary Trauma Assessment Exam Completed Patient Transport to Trauma Center 120 110 100 90 Number of Identified Patient Cases Reviewed 80 70 60 60 54 51 48 50 47 42 39 40 30 27 24 20 10 0 ОСТ NOV DEC JAN FEB MAR APR MAY JUN JUL AUG SEP 2015 2015 2015 2016 2016 2016 2016 2016 2016 2016 2016 2016 Month and Year

#### District of Columbia Fire and Emergency Medical Services Department

EMS CQI Case Review: Trauma Patients (FY 2016)

**District of Columbia Fire and EMS Department** Office of the Medical Director Page 9 of 10 Produced On: 11/20/2016



EMS CQI Case Review: Trauma Patients (FY 2016)

District of Columbia Fire and EMS Department

Office of the Medical Director

Page 10 of 10 Produced On: 11/20/2016